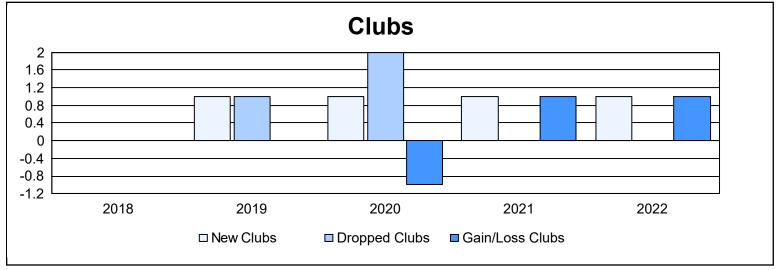
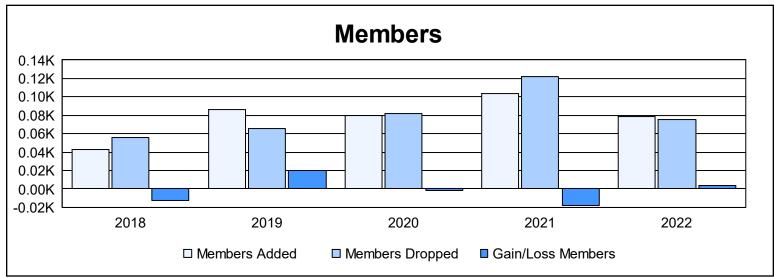
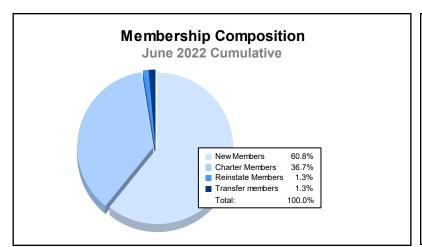
District J 2

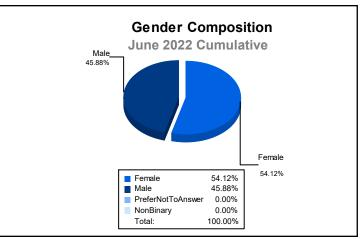
As of June 2022 Cumulative

Year	New Clubs	Dropped Clubs	Gain/ Loss Clubs	New Members	Charter Members	Reinstate Members	Transfer Members	Total Member Added	Total Members Dropped	Gain/ Loss Members
2017-2018	0	0	0	38	1	3	1	43	56	-13
2018-2019	1	1	0	62	22	2	0	86	66	20
2019-2020	1	2	-1	47	22	7	4	80	82	-2
2020-2021	1	0	1	55	43	3	3	104	122	-18
2021-2022	1	0	1	48	29	1	1	79	75	4
Average	1	1	0	50	23	3	2	78	80	-2









MBR0065 Page 2 of 2 4/10/2023 8:12:09AM